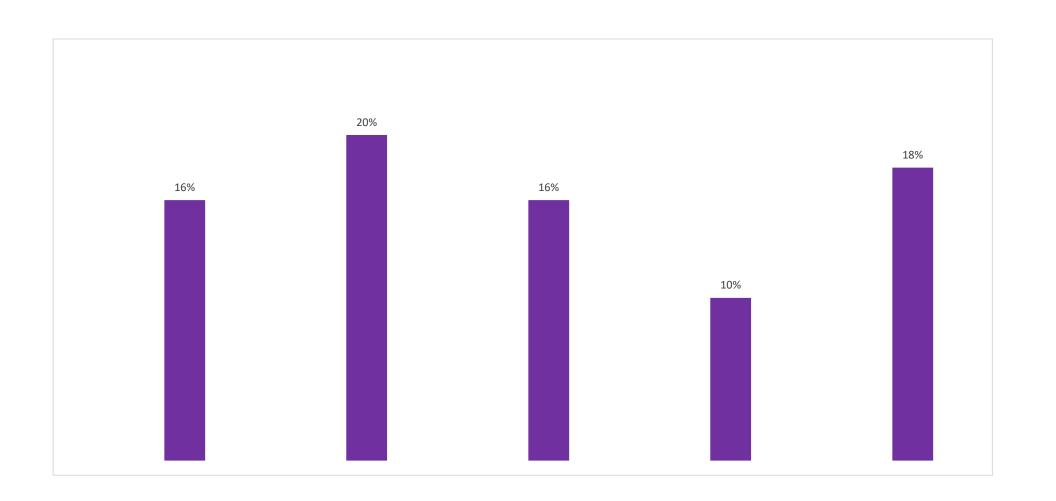


## Region-wise Sales Growth in December 2022 vs December 2019 (pre-pandemic)



Pan-India East West North South (Y-o-Y % growth)



## Region-wise Sales Growth in December 2022 vs December 2021

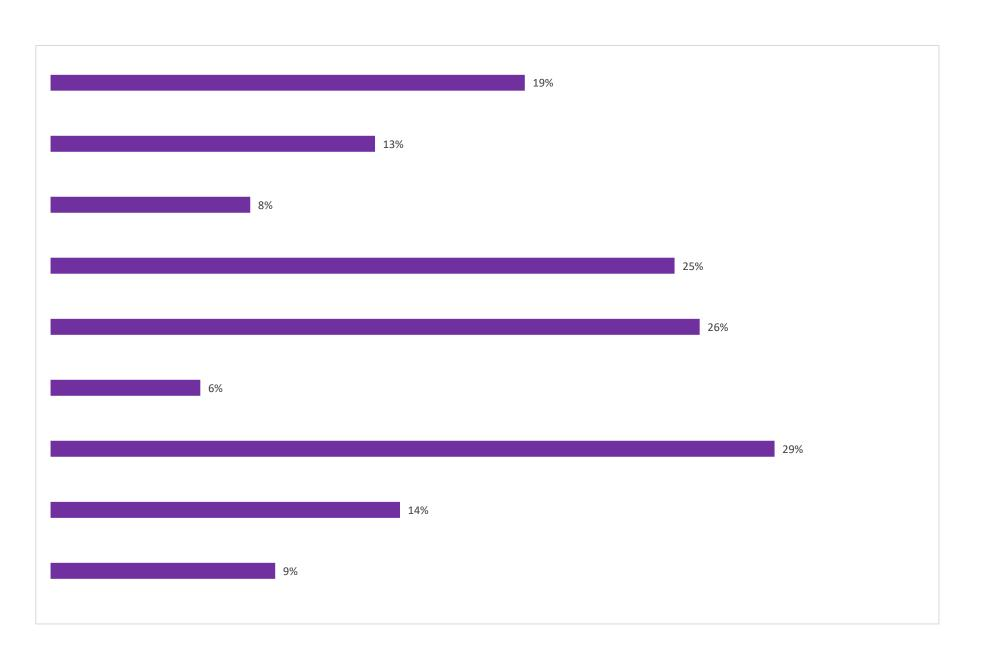




## Category-wise Sales Growth in December 2022 vs December 2019 (pre-pandemic)



(Y-o-Y % growth)



Furniture & Furnishing

**QSR** 

Beauty, Wellness & Personal Care

**Sports Goods** 

Jewellery

Consumer Durables & Electronics

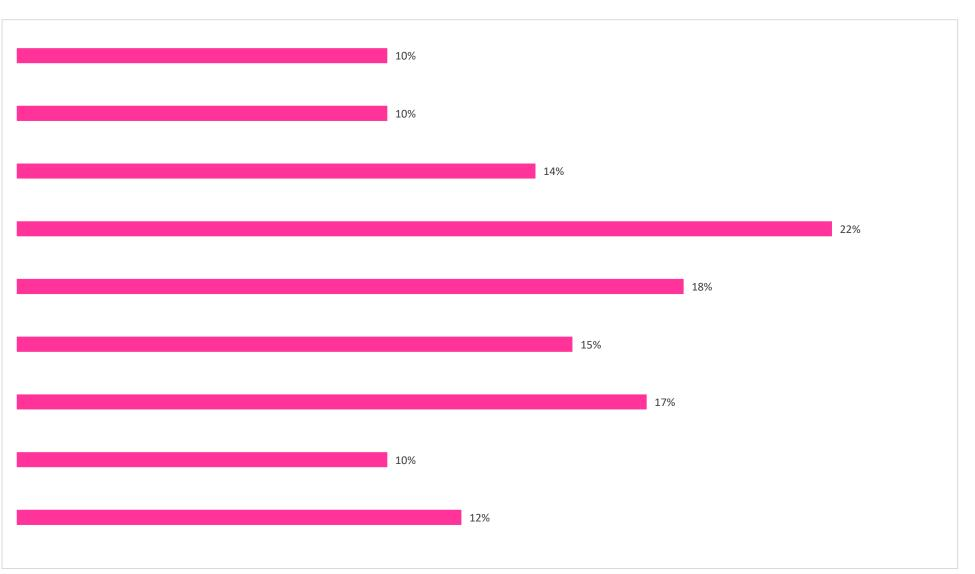
Footwear

Food & Grocery

Apparel & Clothing

## Category-wise Sales Growth in December 2022 vs December 2021





(Y-o-Y % growth)

Furniture & Furnishing

QSR

Beauty, Wellness & Personal Care

**Sports Goods** 

Jewellery

Consumer Durables & Electronics

Footwear

Food & Grocery

**Apparel & Clothing** 

